

SEPT

AUG

JULY

NOV

OCT

DEC

JAN

FEB

MAR

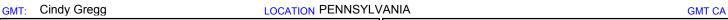
APR

MAY


## MONTHLY MEMBERSHIP PROGRESS REPORT

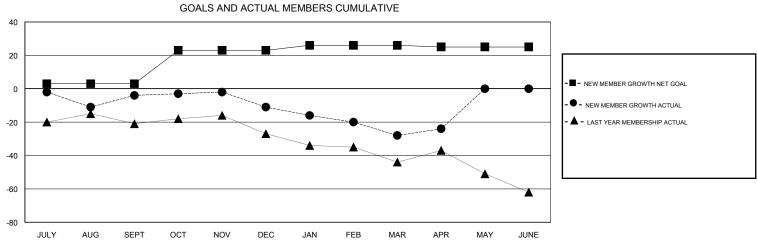
District 14 F

Results as of: 4/30/2017



• · · · · ·	00		-				5 5. t	
	Club	s		Members				
	RESULTS FOR	2016-2017		RESULTS FOR 2016-2017				
QUARTER	NEW CLUB GOAL	NEW CLUBS	DROPPED CLUBS	QUARTER	NEW MEMBER GROWTH NET GOAL (not reinstated or transfers)	NEW MEMBER GROWTH ACTUAL (not reinstated or transfers)	DROPPED MEMBERS ACTUAL (including transfers)	
JULY/AUG/SEPT	0	0	0	JULY/AUG/SEPT	3	17	21	
OCT/NOV/DEC	1	0	0	OCT/NOV/DEC	20	21	28	
JAN/FEB/MAR	0	0	0	JAN/FEB/MAR	3	23	40	
APR/MAY/JUNE	0	0	0	APR/MAY/JUNE	-1	10	6	





JUNE

DROPPED CLUBS: 0  DROPPED MEMBERS		28 CLUBS OF 41 ADDED 1 OR MORE NEW MEMBERS	GENDER DISTRIBUTION           MALE         923 (79.84%)           FEMALE         233 (20.16%)		
DECEASED	20	CHOK HERE FOR CHMILLATIVE	TOTAL FAMILY UNIT MEMBERS		211
CLUB CANCELLED	0	CLICK HERE FOR CUMULATIVE  MEMBERSHIP DATA	FAMILY MEMBERS PAYING HALF DUES		108
OTHER	75				108
TOTAL	95				